

BEYOND DEVOPS

Finding Value through Requirements

GAIL C. MURPHY UNIVERSITY OF BRITISH COLUMBIA

@gail_murphy





Attribution-NonCommercial-NoDerivatives 4.0

A more restrictive license has been selected due to licenses on images



REALISM



THE MESSAGE

DevOps enables fast delivery of FEATURES

RE community can enable fast delivery of VALUE

VALUE

"the importance, worth, or usefulness of something"

"a person's principle or standards of behaviour"

VALUE

"the importance, worth, or usefulness of something"

"a person's principle or standards of behaviour"

PART01 DevOps Today

PART03
The Gap

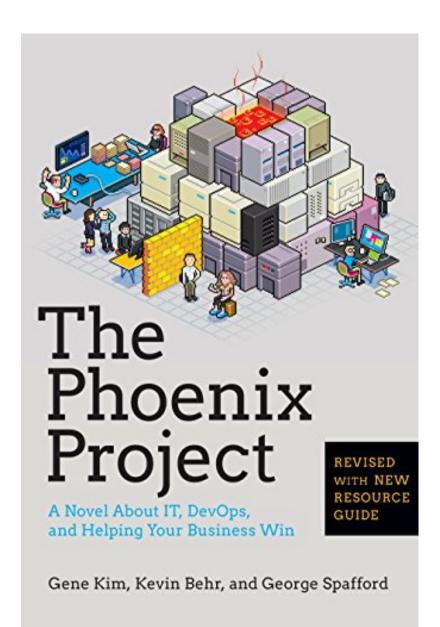


PART02 Value Streams

PART04 **RE Connection**



DevOps Today



"A rosetta stone for DevOps"

- G. Hutch, Amazon customer review

THE THREE WAYS

Flow
Feedback
Continual learning and experimentation



BETTER QUALITY
THROUGH TEST
AUTOMATION

FASTER RESPONSE FOR BUG FIXES

HIGHER VELOCITY
OF DELIVERY

What companies say about DevOps...

https://dzone.com/articles/real-world-problems-solved-by-devops lcon credit: https://www.flaticon.com/authors/gregor-cresnar https://www.flaticon.com/authors/smashicons https://www.flaticon.com/authors/freepik"

Benefits "of DevOps go beyond financial results"

KEY FINDINGS

Faster throughput and better stability

DevOps applies to all organizations

Automation is a huge boon



Table 2: 2017 IT performance by cluster

Survey questions	High IT performers	Medium IT performers	Low IT performers
Deployment frequency For the primary application or service you work on, how often does your organization deploy code?	On demand (multiple deploys per day)	Between once per week and once per month	Between once per week and once per month*
Lead time for changes For the primary application or service you work on, what is your lead time for changes (i.e., how long does it take to go from code commit to code successfully running in production)?	Less than one hour	Between one week and one month	Between one week and one month*
Mean time to recover (MTTR) For the primary application or service you work on, how long does it generally take to restore service when a service incident occurs (e.g., unplanned outage, service impairment)?	Less than one hour	Less than one day	Between one day and one week
Change failure rate For the primary application or service you work on, what percentage of changes results either in degraded service or subsequently requires remediation (e.g., leads to service impairment, service outage, requires a hotfix, rollback, fix forward, patch)?	0-15%	0-15%	31-45%

How we deploy 300 times a day Zack Bloom, HubSpot



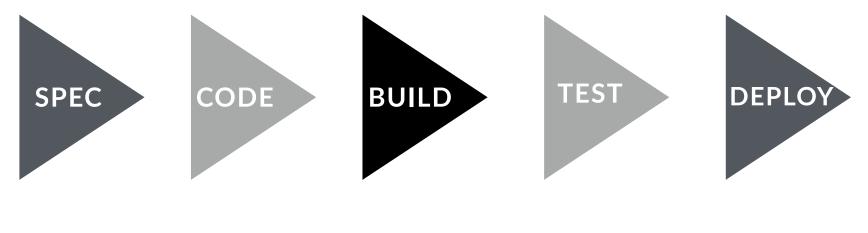
Small teams and projects
Libraries
Automated Builds
Versioning

Black box deploys
Gates
Notifications
Testing
Pull Requests

Integrations
Configuration
Metrics
Processes

https://product.hubspot.com/blog/how-we-deploy-300-times-a-day
Nov 18, 2013

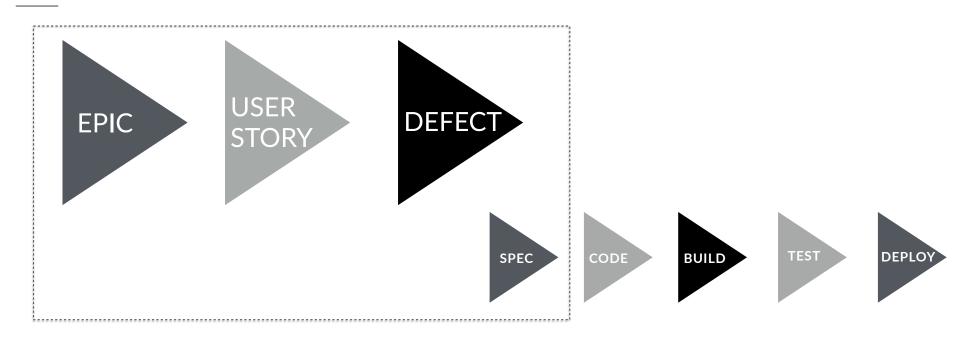
EMPHASIS IS ON BACK END



Continuous Integration | Continuous Delivery

Time from check-in to deployment

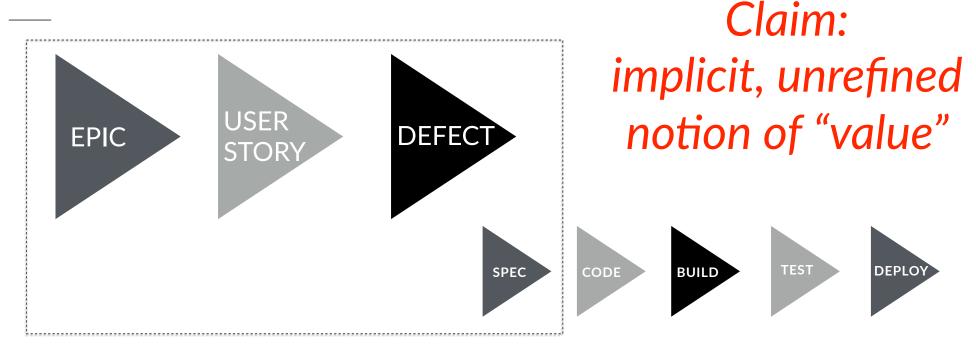
FRONT-END: LEAN & AGILE



"Lean product management practices help teams ship features that customers actually want, more frequently. This faster delivery cycle lets teams experiment, creating a feedback loop with customers."

State of DevOps Report 2017

FRONT-END: LEAN & AGILE



"Lean product management practices help teams ship features that customers actually want, more frequently. This faster delivery cycle lets teams experiment, creating a feedback loop with customers."

State of DevOps Report

PART01

DevOps Today

PART03
The Gap



PART02
Value Streams

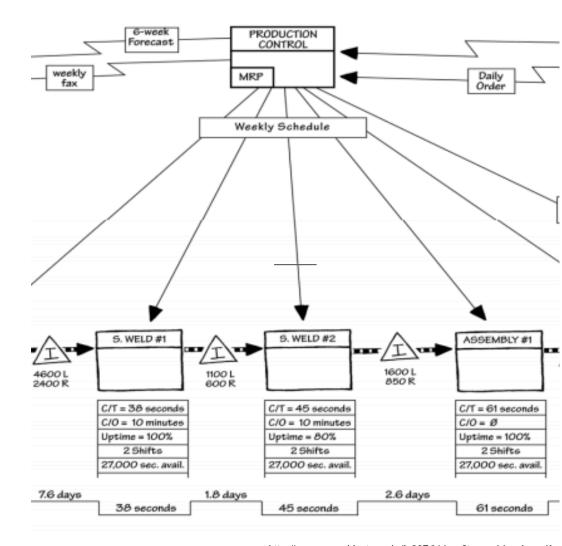
PART04 **RE Connection**



Value Streams

Value Stream Maps

Lean management method to optimize taking a product or service from beginning through to the customer



http://courses.washington.edu/ie337/Value_Stream_Mapping.pdf

Value Stream Maps in SE



Poppendieck & Poppendieck

Value Stream Maps in SE



FLOW-assisted value stream mapping in the early phases of software development

Nauman Bin Ali a,*, Kai Petersen a, Kurt Schneider b


Poppendieck & Poppendieck

Need to capture information flow

Need to connect real data

Need to analyze and visualize

FLOW-assisted value stream mapping in the early phases of software development, JSS, 2016



"Turning Point of the Age of Software"

- M. Kersten

FLOW FRAMEWORK

Focus on end-to-end software value stream flows to enable correlation to business outcomes

Available Nov 2018

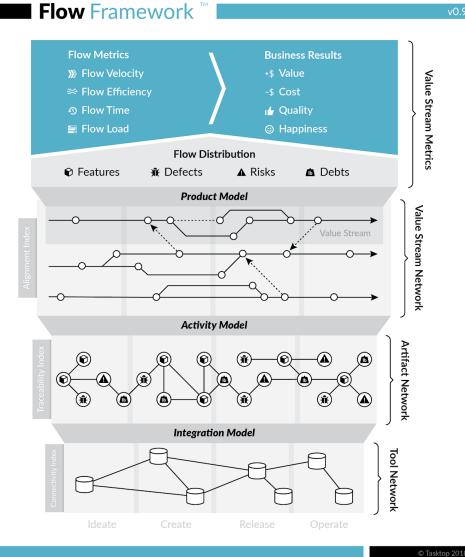
FLOW FRAMEWORK

End-to-end metrics & business outcomes

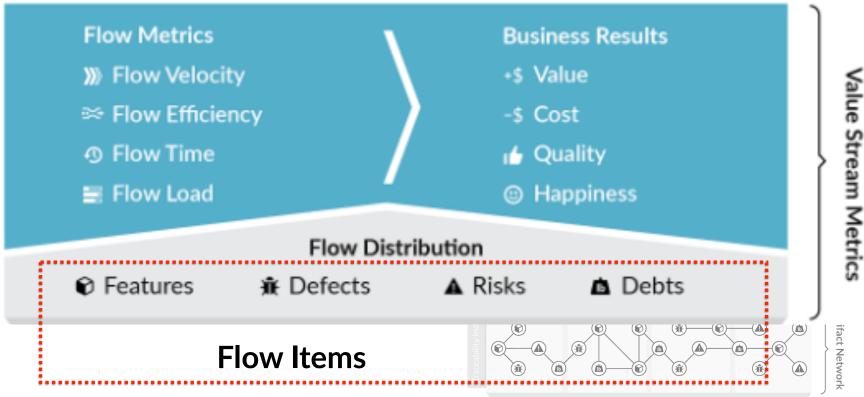
Product Model

Activity Model

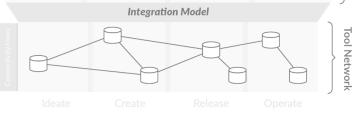
Integration Model



© Tasktop Technologies, Inc. 2017-2018. All rights reserved.



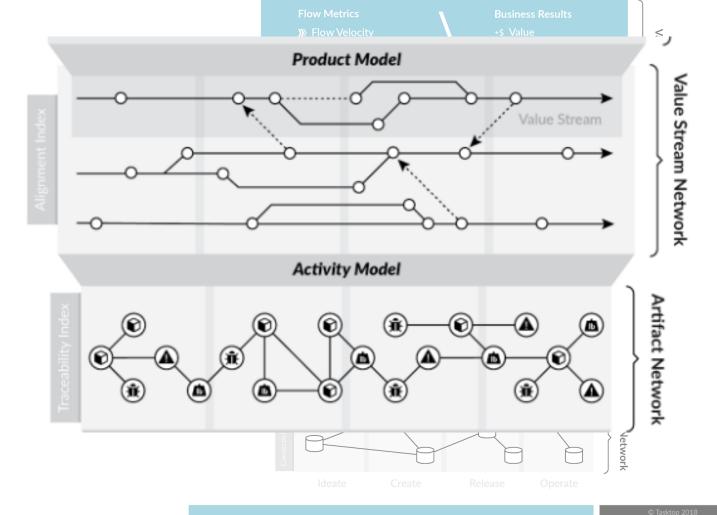
A flow item is "a unit of business value pulled by a stakeholder in the software delivery process."



© Taskton 2018

Products may be customer-facing, APIs, etc.

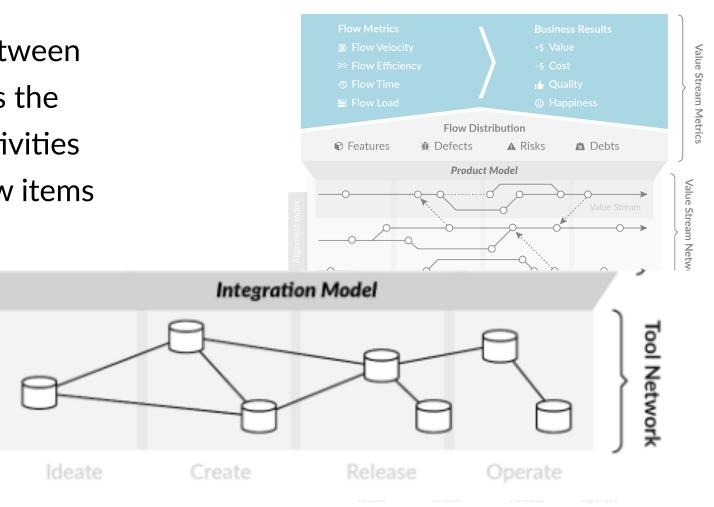
Actions by people and tools change artifacts

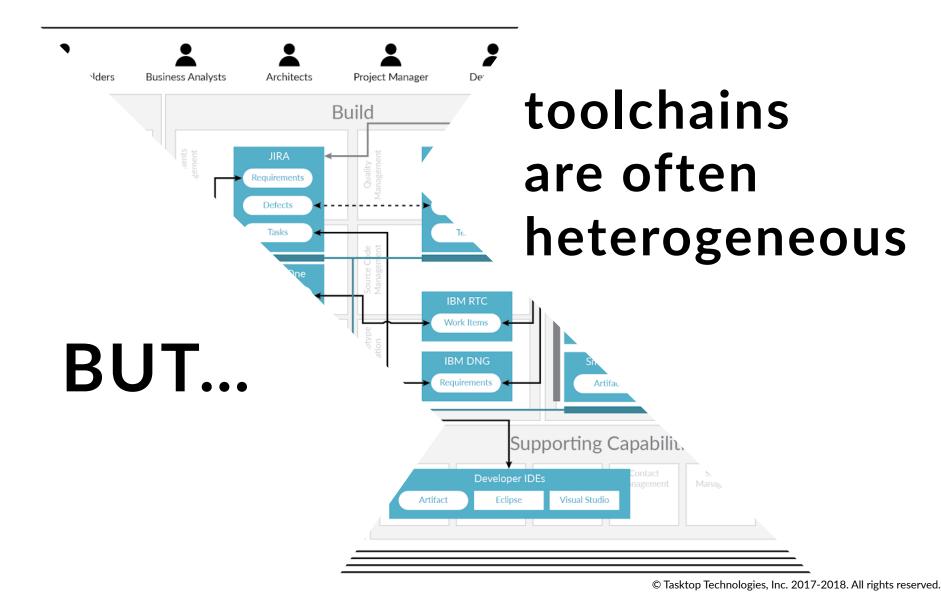


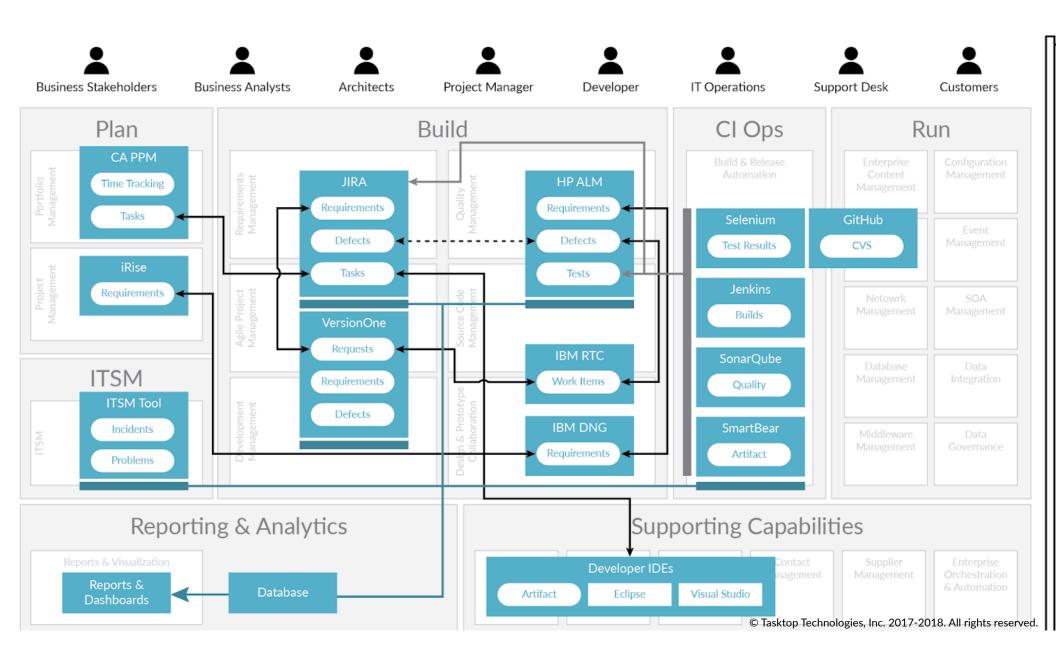
© Tasktop Technologies, Inc. 2017-2018. All rights reserved.

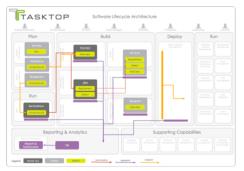
I Flow Framework

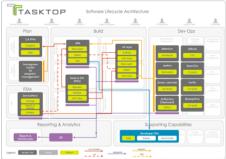
Integration between tools enables the tracking of activities and links to flow items

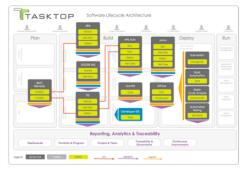


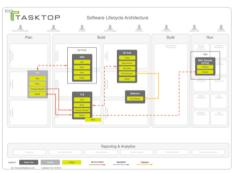


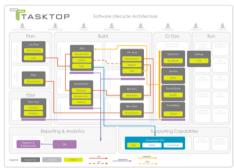


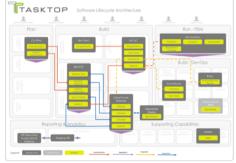


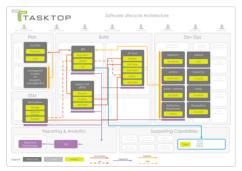


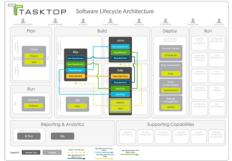


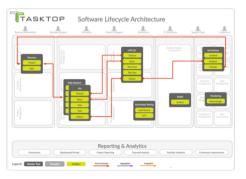


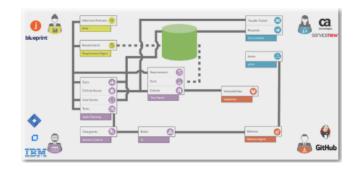






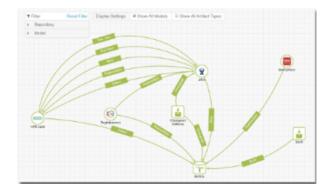




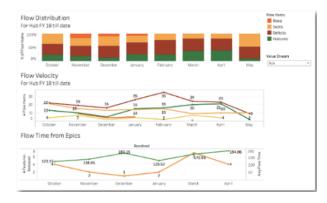


Connect





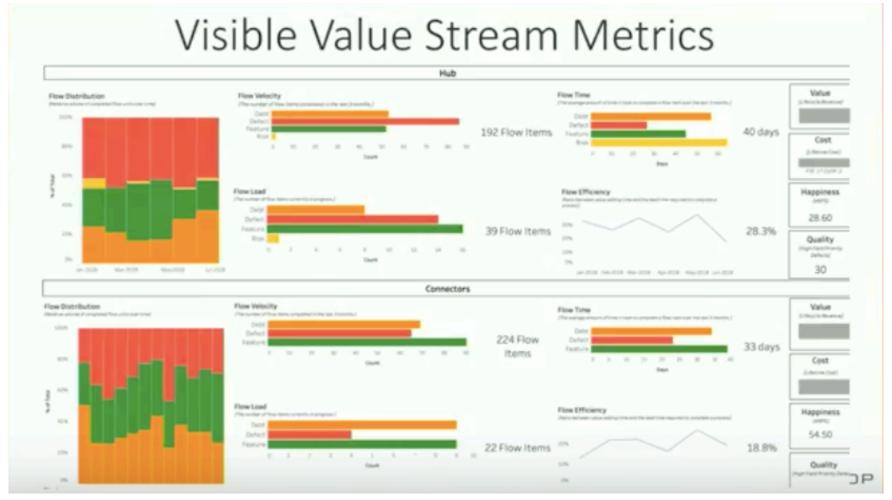
Visualize

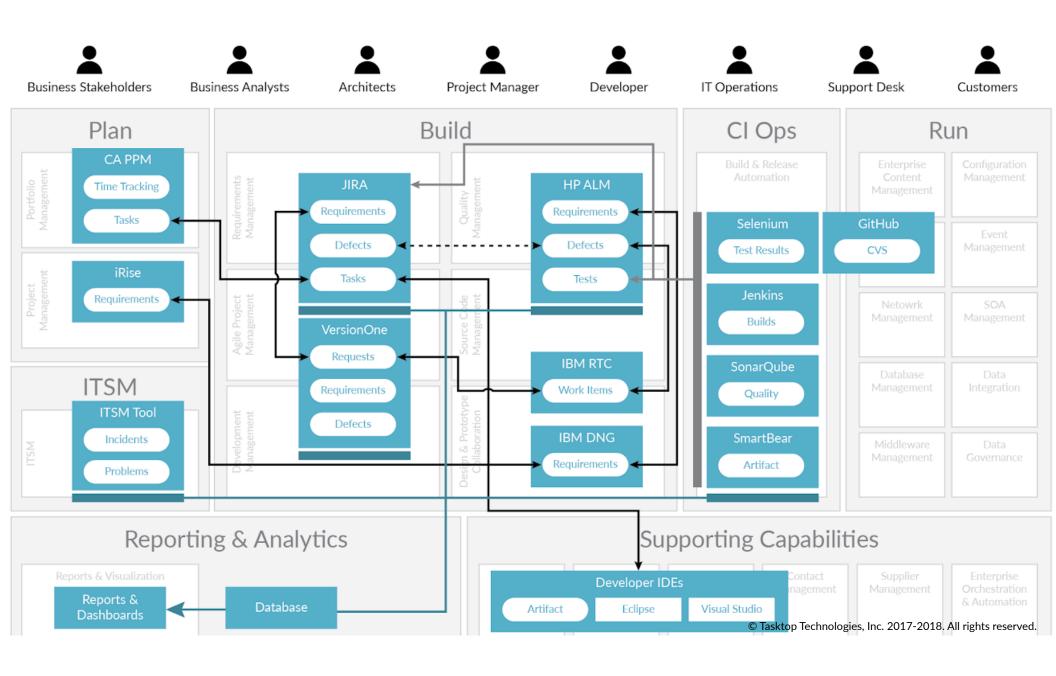


Measure

© Tasktop Technologies, Inc. 2017-2018. All rights reserved.

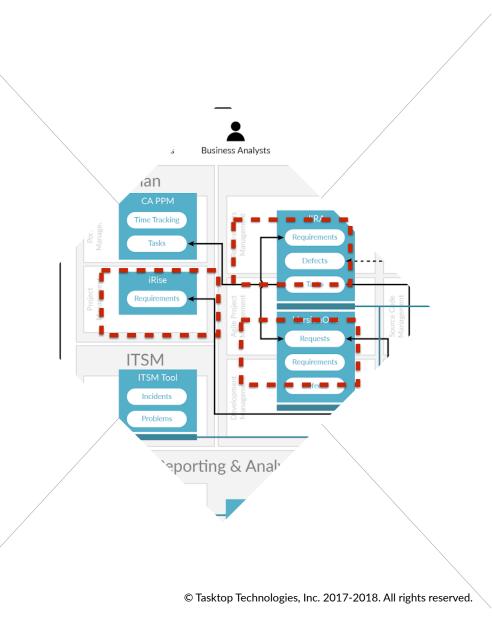






Multiple different ways to record and manage requirements

How do the requirements relate to units of value?



PART01 DevOps Today

PART03
The Gap

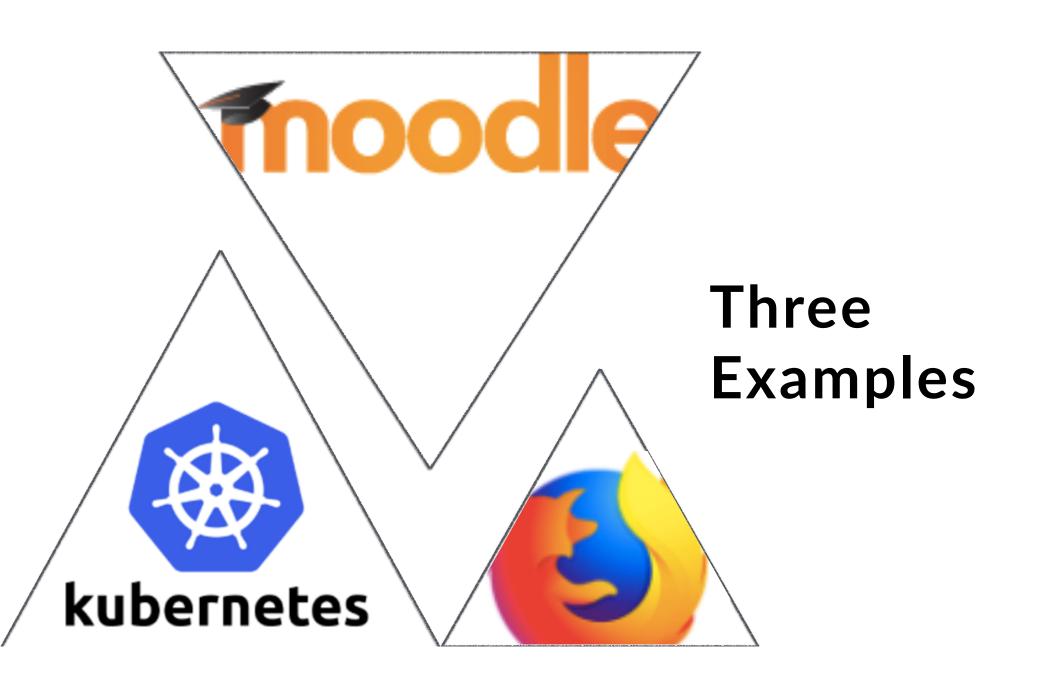


PART02
Value Streams

PART04 **RE Connection**



The Gap



FIRST EXAMPLE

KUBERNETES



Open source system for automating deployment, scaling and management of containerized applications

68,000 commits 1,760 contributors33 branches 2,200 open issues415 releases

188 labels in use

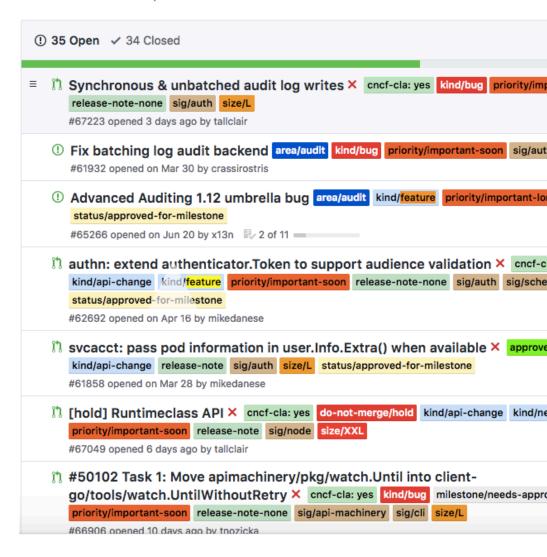
kind of item (e.g, feature, bug, api)

priority

area of system

• •

v1.12



188 labels in use

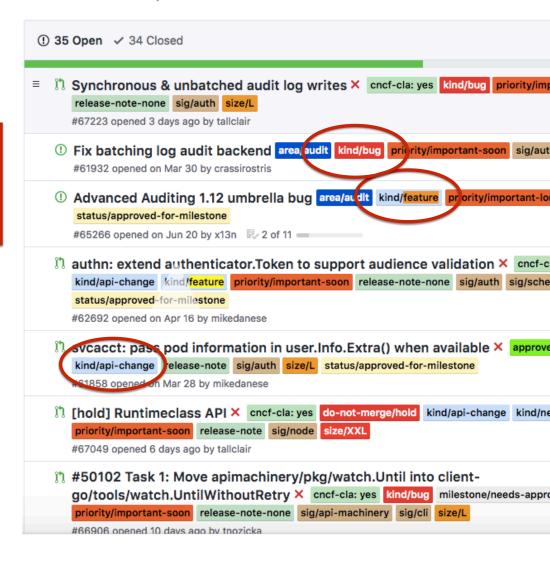
kind of item (e.g, feature, bug, api)

priority

area of system

• • •

v1.12



188 labels in use


kind of item (e.g, feature, bug, api)

priority

area of system

• •

v1.12



188 labels in use

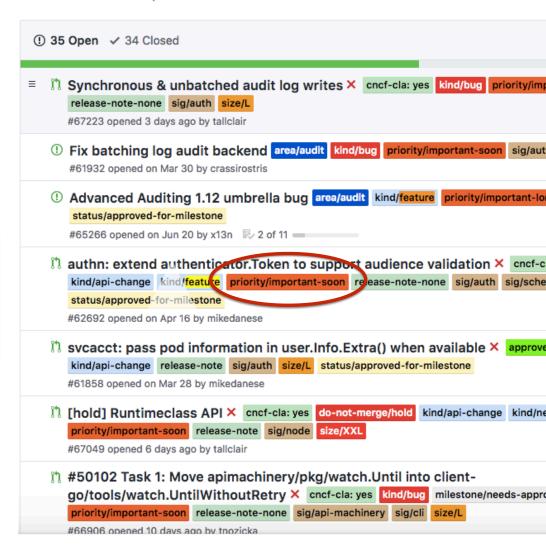
kind of item (e.g, feature, bug, api)

priority

area of system

• •

v1.12



188 labels in use


kind of item (e.g, feature, bug, api)

priority

area of system

• •

v1.12



188 labels in use

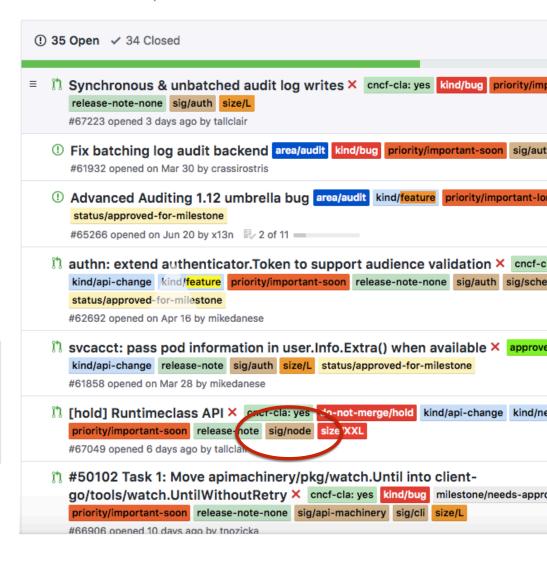
kind of item (e.g, feature, bug, api)

priority

area of system

• •

v1.12



Version (Closed issues)	v1.8 (1,059)	v1.9 (616)	v1.10 (606)
bug	118	41	104
feature	24	6	17
technical debt	5	1	0
area/security	6	6	3

THE GAP

Feature Designation

Challenges

KUBERNETES

Labelling

Largely manual; Value implicit and inconsistent

SECOND EXAMPLE

MOODLE



Open source learning platform

90,002 commits 24 branches 303 releases 447 contributors 8,990 open issues

MOODLE

134 open epics1095 open features

no clear links between epics and features

multiple mechanisms to choose work, including user association makes proposals and votes on priority

- Bug
- Epic
- Improvement
- MoodleCloud Bug
- New Feature
- Release Test
- Review
- ☐ I Story
- Task

THE GAP

Feature Designation

Challenges

KUBERNETES

Labelling

Largely manual; Value implicit and inconsistent

MOODLE

Issue structure and prioritization

Multiple approaches; Value implicit and inconsistent

THIRD EXAMPLE

FIREFOX

Open source web browser that needs no introduction

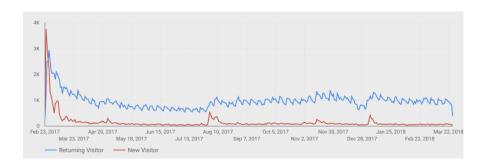
It's big



FIREFOX

choose experiments you want to help test

e.g., Snooze Tabs





58,000 users; 400K sessions

THE GAP	Feature Designation	Challenges
KUBERNETES	Labelling	Largely manual; Value implicit and inconsistent
MOODLE	Issue structure and prioritization	Multiple approaches; Value implicit and inconsistent
FIREFOX	(Testpilot) Unclear how relates to feature tracking	Multiple approaches; Value implicit and inconsistent

THE GAP

We lack:

consistency in "feature" ability to track features

or risk or defect or debt...

PART01 DevOps Today

PART03
The Gap



PART02
Value Streams

PART04 **RE Connection**



RE Connection

these are not new ideas

ACM SIGSOFT

Software Engineering Notes vol 28 no 2

March 2003 Page 1

Value-Based Software Engineering

Barry Boehm University of Southern California boehm@sunset.usc.edu

"Much of current software engineering practice and research is done in a value-neutral setting, in which every requirement, use case, object, and defect is treated as equally important"

these are not new ideas

2009 17th IEEE International Requirements Engineering Conference

From Feature Development to Customer Value Creation

Marjo Kauppinen¹, Juha Savolainen², Laura Lehtola¹, Marko Komssi¹, Harri Töhönen¹, Al Davis³ Helsinki University of Technology¹, Nokia², University of Colorado at Colorado Springs ³ {marjo.kauppinen; laura.lehtola; marko.komssi; harri.tohonen}@tkk.fi, juha.e.savolainen@nokia.com, adavis@uccs.edu

"Key Finding 1: Product features are seen as the core of value creation."

"Focusing on features and launching them as fast as possible can cause problems from the perspective of customer value."

these are not new ideas

REFSQ 2016


Customer Involvement in Continuous Deployment: A Systematic Literature Review

Sezin Gizem Yaman^{1(⋈)}, Tanja Sauvola², Leah Riungu-Kalliosaari¹, Laura Hokkanen³, Pasi Kuvaja², Markku Oivo², and Tomi Männistö¹

"the life cycle of customer data—collection, analysis and return to the customer if needed—poses a number of difficulties"

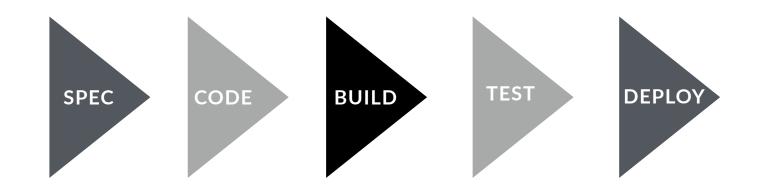
RE needs to play a crucial role


EMPHASIS IS ON BACK END

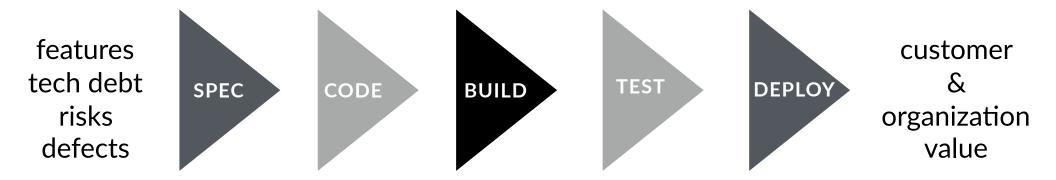


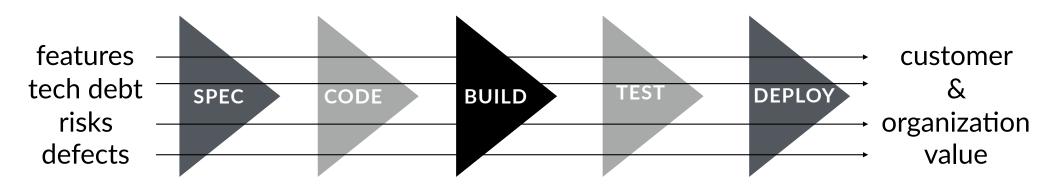
Continuous Integration | Continuous Delivery

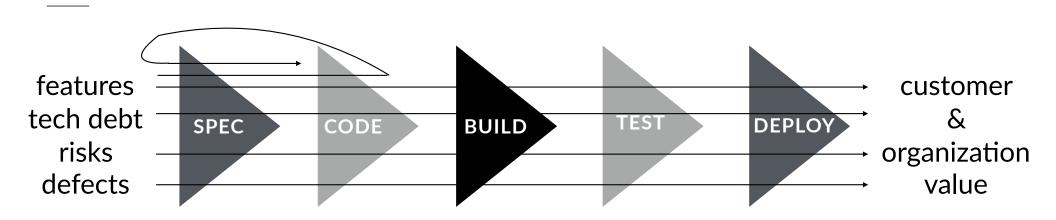
Time from check-in to deployment

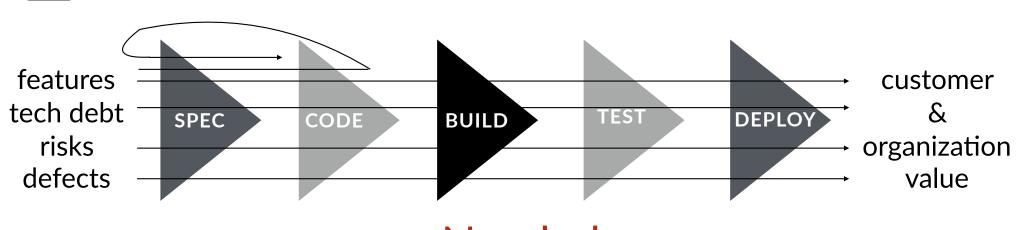




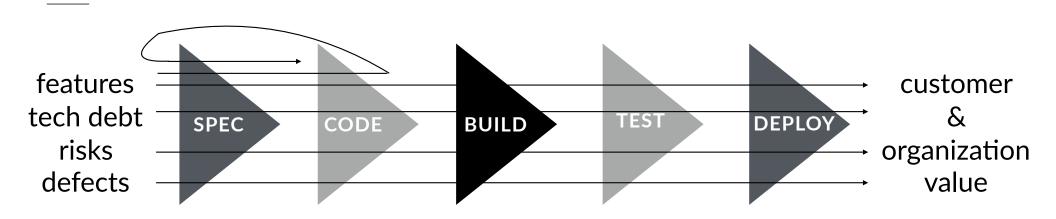








Needed...



Needed...

Automatically identify work categories
Ability to track work through development
Connect work to value (telemetry, focus groups, etc)
Predict/negotiate value
Predict/connect value to effort

MOODLE

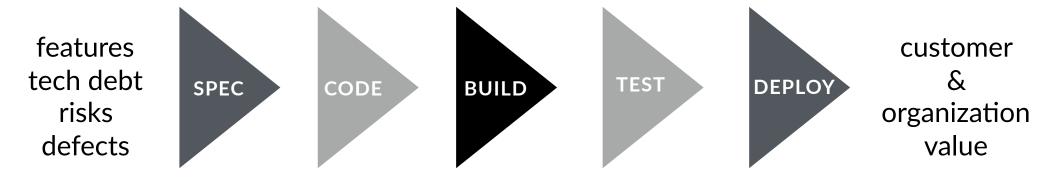
Moodle / MDL-63106

Add statistical functionality to datasets for calculated and calculated simple question types

New element type smart select

What if we could...

validate that these are all features (semi-)automatically assign them a representation of value assess whether value is delivered by tracking usage periodically re-assess if value continues or delete feature



RE is key to identifying, linking and tracking features to customer value

or risk or defect or debt

PART01 DevOps Today

PART03
The Gap



PART02
Value Streams

PART04

RE Connection

THANKS TO...

Mik Kersten and the great minds at Tasktop

awesome grad students

organizers of RE 2018

THE MESSAGE

DevOps enables fast delivery of FEATURES

RE community can enable fast delivery of VALUE

BEYOND DEVOPS: Finding Value in Requirements

DevOps enables fast delivery of FEATURES

There is work to do....

Connecting features to value Predicting and negotiating value Tracking value delivery

Reassessing delivered value

RE community can enable fast delivery of VALUE

